# Hernando Quilters' Guild Newsletter

January/February 2011



Website: www.hernandoquiltersguild.com

# President's Message



Dear Guild Members,

Welcome to 2011 and a new decade of quilting. Don't forget we will start the new year off with a new meeting place on January 27th at Holy Cross Lutheran Church, 6193 Spring Hill Dr., Spring Hill, FL 34606.

Now that the Holiday Season has come to a close perhaps we can all sit back, reflect on the events of the past year and look forward to challenging ourselves with some new designs for the new guilting year.

It has been a tradition down through the ages for everyone to make new year's resolutions. In keeping with this tradition a friend of mine from New York sent me a clip from one of their small local papers entitled "The Quilter's Pledge." Perhaps this can help you along with your self-promises for the coming year.

## Quilter's Pledge

- I will never feel guilty about the size of my stash.
- I will treat my machine and rotary cutter with respect.
- I will not fear color, stripes, plaids and dots
- I will encourage and share knowledge with fellow quilters.
- I will feel free to sew in my underwear and barefoot.
- I will feel free to collect sewing machines without guilt.
- I will visit quilt shops even during family vacations.
- I will use my iron for fabric rather than clothing.
- I will hide my scissors from my spouse and children.
- I will not feel guilt over fondling my fabric.

So, with the Holidays behind us and a new decade beginning dear quilting friends, remember >>>> "A day patched with quilting seldom unravels."

2011 Fat Quarter Schedule		
January	Batiks	
February	Red and White or Hearts	
March	Greens	
April	Flowers	
May	Pastels	
June	Animals	
July	Red/White/Blue	
August	Textures/Tone on Tones	
September	Kid's Prints	
October	Orange/Black	
November	Christmas Theme	
December	No Exchange	

Officers/Committee Chairs			
)/2011			
Barbara Theriault			
Sandy Mihalus			
Ellie Fries			
Bonnie Staveski			
Irene Barese			
Betty Schielein			
, Muriel Johnson			
Rhonda Norton			
Irene Barese			
Ruth Redeker			
Ruth Redeker			
Paula Lawery			
Linda Hrab			
Rhonda Norton			
Carol Aldridge			
Barb Theriault			
Doris Speidel			
Betty Schielein			
Shirley Kerstetter			

AND	THE	WINNER	T.S
$\Delta I V U$		AATIALACL	

October	50/50 Mystery Door Prize Fat Quarters	Ava Rossler Irene Barese Mariann Ingle Muriel Parker Liesbeth DeKonig Rowena Cox June Callahan
---------	--	--

		Rowena Cox June Callahan
November	50/50 Mystery Door Prize Fat Quarters	Carol McCarthy Denise Jolliffe Bonnie Staveski Janice Radziejewski Shirley Kerstetter Bobbi LeMay Denise Jolliffe Donna Mattingly

#### BLOCK OF THE MONTH

DECON CI	THE MOITH	
Oct	Autumn Pinwheel	Ava Rossler
	By: Donna Weiss	
Nov	X-Mas Tree	Irene Barese
	By: Karen Pilon	

NEWSLETTER: Call or send any information, suggestions, correspondence, tips, or sayings dealing with quilting to Barbara Theriault, 8181 Weatherford Ave., Brooksville, FL 34613; email: btheriault1@tampabay.rr.com; or call 352-597-8816. Next deadline is February 4, 2011. Do not forward messages NOT dealing with sewing, crafts, or quilting to this e-mail address.

### Happy Birthday

#### **January**

<u>Januar y</u>	
Liesbeth Dekoning	1
Ava Rossler	7
Ruth Wright	13
Mary Smith	18
Marge Crocker	21
Nancy Jenkins	22
Sonja Kleist	25
Carol Aldridge	25
Barbara Ogden	27
Alma Martin	29
Karen Boyer	29

#### **February**

Noreen Sullivan	2
Marilyn Ryder	7
Barb Sherrard	10
Mary Ellen Schnellmann	17
Judy Thew	20
Elaine Metz	27
Denise Jolliffe	28

#### **Raffle Block of the Month Schedule**

Preview	Distribute Kits	Raffle	Presented By	Pattern
Oct	Nov	Jan	Karen Pilon	Shooting Star 2
Nov	Jan	Feb	Karen Pilon	Next Door Neighbor 2
Jan	Feb	Mar	Karen Pilon	Applique Hat
Feb	Mar	Apr	Ava Rossler	Candy Wrap
Mar	Apr	May	Eileen Vyvyan	Louisiana

<sup>\*</sup> See Muriel Johnson to sign up

## Welcome New Members

Nina Ridgeway Spring Hill, FL

## 2011 Quilt Challenge



## LOG CABIN QUILT

#### ANY VARIATION

For this year's challenge you have been asked to make a quilted wall-hanging no smaller then 16"x 16" and not larger then 60" x 60". You can use any fabric and colors that you desire. You may use embroidery, buttons and any other embellishments as needed to complete your entry. You can also use any variation of the Log Cabin pattern that you want.







Categories: Applique, Pieced, mixed Technique, Wearable Art

Judging: Viewer's Choice in all categories for 1st, 2nd, 3rd and Honorable Mention,

plus "Best Of Show"

Fabric: Your choice of fabric and colors. You may use embroidery, buttons and

other embellishments as needed to complete.

Quilting: You must have hand or machine quilting on your quilt.

Size: No smaller the 16" x 16" and no larger the 60" x 60".

Due Date: February 24, 2011 (Guild Meeting)

Name Your Quilt: There will be a sign-up sheet when you bring in your quilt to put your name and the quilt name. Also have your name on the back of your quilt. During

the Viewers choice judging we will be on our honor not to look on the back

of the quilt so we will not be influenced in the judging.



If you have any questions please see/or call Denise Jolliffe at (352) 597-3376

# **Guild Meeting Schedule**

Meeting Type	Day	Date	Place	Time
Board Meeting	Wed	1/19/11	Blood Bank- Cortez Blvd	9:30am
Guild Meeting	Thurs	1/27/11	Holy Cross Lutheran- Spring Hill Dr.	9:30am
Board Meeting	Wed	2/16/11	Blood Bank- Cortez Blvd	9:30am
Guild Meeting	Thurs	2/24/11	Holy Cross Lutheran – Challenge Due	9:30am
Board Meeting	Wed	3/16/11	Blood Bank- Cortez Blvd	9:30am
Guild Meeting	Thurs	3/24/11	Holy Cross Lutheran- Spring Hill Dr.	9:30am

#### FIELD TRIPS

Betty has planned the following trips for January and February.

#### Friday, Jan 21, 2011

Trip to Florida Cabin Fever Quilters' Show in Orlando. Meet at Publix at Rts. 50 & 41 at 9:00am.

#### Friday, February 25, 2011

Trip to The Quilted Treasures of Tampa Bay Show in Tampa. Meet at the Publix lot at Mariner Blvd. & Cty Line Rd. at 9:30am.

If you have any questions, call Betty Schielein at 352/684-5245.

Let **Shirley Kerstetter**, our <u>Acting</u> **SUNSHINE LADY**, 352-686-9057, know about the needs or illnesses of our members.

#### **GUILD NEWS AND NOTES**

- ❖ Our **ANNUAL DUES** are **\$18.00** again this year and are due at the January meeting. Please see Carol Aldridge, our new membership chairman, when you arrive and give your check to her at the entrance table.
- Our Annual Christmas Lunch was held on December 2, 2010 at Heritage Pines Country Club, 11524 Scenic Hills Blvd., Hudson, Florida. Sandy and her elves did a wonderful job. It was a great lunch and a very festive day. The President, Barb Theriault handed out pins to all the committee heads thanking them for all their hard work throughout the year and presented the officers with gifts of appreciation as well. The President was presented a gift from the board thanking her for a good year.
- Our next Yard Sale Table will be at the January meeting. As you know Mary Sweeney, one of our talented guild members passed away this year and her family has donated her quilting supplies to be sold at this yard sale table with all proceeds going to Hospice in her name. Carol Aldridge and Ellie Fries will be sorting through and prepare all the goods for the Table. Bring your wallets and help with a good cause.
- ❖ 2011 Challenge Due Date: Don't forget your challenge quilts are due at the February 24th meeting. Let's hope we have a good participation this year. See Denise Jolliffe with any questions.
- ❖ The new *Machine Embroidery group* met in November for the first time and is off to a good start at Southern Pines Condo Clubhouse. Due to a great success, the group has decided to meet once a month instead of every other month. See Sharon Allard for any info. The next date for Embroidery Group Meeting is January 25<sup>th</sup>, 2011 at Southern Pines.
- The Nominating Committee will be announcing nominations for a new Board at the January meeting. Voting will take place in February and installation of new officers will be in March.
- ❖ New Art Quilting Bee. Sandy Mihalus will be starting a new Art Quilting Bee on Tuesday, February 22<sup>nd</sup> at the Southern Pines Condo clubhouse starting at 9:30am.
- The Handwork/Redwork Group will continue to meet and stitch after the monthly meeting. Don't forget your lunch.

#### New Rules for Classes

- We will no longer have classes in the summer months of June, July and August due to poor participation while snowbirds are gone.
- The size of a class will now be limited to 12-15 people. This way everyone taking a class will get the full attention of the teacher.
- ❖ The 3<sup>rd</sup> Wednesday in August has now been set aside at the Blood Bank for a Veterans Quilt Sew-a-thon every year, run by Irene Barese. This will allow time to finish quilts by the October meeting. The quilts will be delivered in November for Veteran's Day.
- ❖ The Neo-Natal Quilt-a-thon, run by Rhonda Norton will be held on Tuesday, April 12<sup>th</sup> at Southern Pines Condo.
- ❖ **Boutique Table For Quilt Show** We will start to collect items for the Boutique Table for the Quilt Show in February, 2011. Anything you want to make would be appreciated.
- Breast Cancer Blocks for next year's Quilts will be collected starting in January and February, 2011. It was great to get them done early this year.

#### For Sale:

Janome Acufeed  $\frac{1}{4}$  inch Seam Foot and Needle Plate (KMIS \$64). Asking \$35. Works w/Memory Craft 6600. Barbara Ogden 352-684-7222



# **Classes/Events**

<u>January 11th- (Tues) 9:30am) Make & Donate Free Class</u>: will be taught by Sharon Allard. The Christmas Napkin Class was a success and this class will be a Christmas Boot and one other item. This class is scheduled for Southern Pines Condo.

January 25th - (Tues) 9:30am) Machine Embroidery Group will meet at Southern Pines Condo 9:30am.

<u>February 8<sup>th</sup> - (Tues) 9:30am) Cat Quilt by Buggy Barn</u>. This class will be taught by Cheryl Coach and will be held at Southern Pines Condo Clubhouse 9:30am.

<u>February 22<sup>nd</sup> (Tues) 9:30am)</u> <u>Quilting Arts Group</u> will meet at Southern Pines Condo 9:30am. See Sandy Mihalus for any info.

March 8th - (Tues) 9:30am) Another Make & Donate Class. Info to follow.

March 22<sup>nd</sup> - (Tues) 9:30am) Machine Embroidery Group meet at Southern Pines Condo 9:30am.

#### Quilt Shows, Retreats, Etc.

January 21 & 22, 2011 - Orlando Friday and Saturday 9:00am - 5:00pm - Admission \$7.00

Florida Cabin Fever Quilters Guild of Orlando is pleased to announce their biennial quilt show, Quilt Fever 2011 at the Central Florida Fairgrounds, 4603 West Colonial Drive, Orlando for a display of over 300 quilts and wearables, 20 plus vendors, and quilt appraisals by Teddy Pruett. Special exhibits include Keepsake Challenge, Vintage Revisited, and the quilts of Nancy Prince and Mary Sorensen. Door prizes, demonstrations, Boutique, miniature quilt silent auction, and a fabulous Donation Quilt all combine to make this a must-see quilt show! Plenty of free parking.

www.floridacabinfever.com

<u>January 28 & 29, 2011 -</u> The Villages Quilting Guild Presents - Showcase of Quilts 2011: Friday, Jan 28<sup>th</sup> 9:00-5:00 and Saturday, Jan 29<sup>th</sup> 9:00 to 4:00. Location: Savannah Center, 1545 Buena Vista Blvd., The Villages, FL 32159. Quilts, Demos, Merchants, Boutique, Raffle Quilt, Door Prizes, NQA Certified Judge, Silent Mini Auction, Challenge Quilt and Appraiser. Lunch Area available and free parking. Admission is \$5.00 at the door. For more info: www.Q6OTV.org.

<u>January 28 & 29, 2011</u> - Largo Cracker Quilters of Pinellas County announce their biennial quilt show - Celebrate the Quilt 10:00am-4:00pm each day: Location: St. Paul United Methodist Church, Christian Life Enrichment Center, 1199 Highland Avenue NE, Largo FL 33770 Contact: Website: www.largocrackerquilters.org or E-mail: joanscaffidi@juno.com

February 11 & 12, 2011 QUILT SHOW IN CLEARWATER - Under The Palms Quilt Show. Quilters' Crossing Quilt Guild is hosting their 12th bi-annual show from 9:00am to 4:00pm. Entrance Fee: \$6.00. Location: Countryside Recreation Center, 2640 Sabal Springs Dr., Clearwater, Florida 33761. Contact for more info or to purchase Opportunity Quilt tickets: Jan Hale (cell phone) 727-858-1394 or email: birdseye2@earthlink.net. Map for show location on website: www.QuiltersCrossing.net. The show features over 200 Quilts, Wearable Art, Vendor Mall, Door Prizes, Quilt Appraiser, large Boutique, Peoples' Choice Awards, Opportunity Quilt (proceeds of ticket sales to Hospice of the Florida Suncoast), Small Quilt Auction, Demonstrations, "Quilt Trolley," and a chance to win a New Sewing Machine donated by Sue's Bay Area Sewing.

February 25-26, 2011 - Quilted Treasures of Tampa Bay by Quilters Work Shop of Tampa Bay: Location: Salvation Army Community Worship Center, 1100 W. Sligh Ave., Tampa, FL 33604; Time: 9AM-5PM Friday, 9AM-4PM Saturday: Theme: Come see all of the things, places, and people our guild members treasure. There will be award winning quilts, food, shopping, prizes, and a quilt auction benefiting the Salvation Army. Contact: Delilah Libby 813-877-7930, delilahl @ verizon.net

March 3 & 4, 2011 QUILT SHOW IN MT DORA - Lake County Quilters Guild is hosting their 29<sup>th</sup> annual FANtastic Quilt show. Location: Lake Receptions, 19A, Mt. Dora, FL. Thursday, March 3<sup>rd</sup> 9:00am to 5:30pm and Friday, March 4<sup>th</sup> from 9:00am to 4:00pm. Admission: \$7.00. For more info see WWW.lakequiltguild.com or email at lcqqquiltshow@hotmail.com

March 11 & 12, 2011 CRYSTAL RIVER - Creative Quilters of Citrus County are hosting their 12<sup>th</sup> Biennial Quilt Show - Creative Quilters Silver Anniversary. Location: Crystal River Armory. March 11<sup>th</sup> 9:00am to 5:00pm and March 12<sup>th</sup> 9:00am to 3:00pm. Admission \$6.00. Quilts, Silent Auction, Boutique, Merchants Markets and much more. Website: <a href="https://www.creativequiltersofcitruscounty.com">www.creativequiltersofcitruscounty.com</a>. For more info call: Edie Wehner at 352-860-1115.

# Guild Activities

We Never Forget Our Veterans! Every year the guild members make lap quilts for our Veterans. They are delivered to the Veteran's Hospital around the beginning of November in honor of Veteran's Day. The Guild made a total of 47 quilts for the Veteran's Hospital this year. These are just a few of the quilts the girls made. Thank you everyone for your participation.



On December 4th it was again time to decorate our assigned Christmas Tree in the Botanical Gardens in Spring Hill. This years decorating Elves were Barb Theriault, Elaine Metz, Edith Mielke and Mariann Ingle. The Christmas Music was playing and cider, coffee and goodies rounded out a festive morning in the Gardens.

## Christmas In The Gardens






# 2010 Christmas Luncheon





# QUILTING HISTORY





# Friendship Quilts in Pioneer Life

"From 1840 to 1875, friendship quilts were made in staggering numbers by a broad cross section of American women, and it was in the 1840's and 1850's that the style reached it's zenith."

These quilts were put together in varied ways. Sometimes the entire quilt was made by one person while with others each friend made a block to be combined into a quilt. In some cases each person signed their quilt blocks, but at times all of the signatures were inked by one person with excellent handwriting.

Friendship quilts are a way of connecting with friends and family. In the case of pioneer women these signed quilts were especially precious as they brought sweet memories of dear ones they might never see again.

#### **Album Patch or Chimney Sweep Block**

One of the most popular patterns used for friendship quilts was the Chimney Sweep. When this pattern was used for a friendship quilt it was sometimes called the Autograph Patch or Block. This block pattern first appeared in the 1840s and has had many more names. Here are the stories of two pioneer quilts made with this pattern.



## A Young Girl Carries Memories West in a Quilt

Lucy Blowers was just 16 when her father decided the family would move west from New York to Michigan.


Lucy was devastated that she would have to leave her home and friends to go so far away. While her father sold his land and the family prepared for the move Lucy started a very special quilt that would help her remember those she had to leave behind.

Lucy decided on a Chimney Sweep style block pattern for her quilt. Each block was made with a different fabric and a signature of a loved one inked on each block. The blocks were sewn on point leaving triangles around the edge. Lucy finished the quilt with appliqued leaves in most of these triangles. Though with less blocks, the representation shown here gives you an idea of how her quilt looked. Lucy's quilt was finished in 1849 when the family packed their wagon and began their westward journey. Her quilt would bring memories of happier times through the hardships to come.

### A Quilt for a Brave Traveling Minister

Imagine a minister so devoted to his flock that he was willing to row a boat on two rivers then hike for miles in order to serve his small communities of faithful followers. The Reverend J.H.B Royal, a Circuit Rider, did just this in western Oregon during the mid 1800s. In appreciation the women along his Cowlitz Circuit made a Chimney Sweep friendship quilt for Reverend Royal and his wife. It was not uncommon for the women of a congregation to make a quilt for their minister, but the people in the small communities Royal served must have been particularly grateful that he was willing to travel such a difficult circuit.

The quilt was made with a few fabrics of different shades but similar in color as shown in the illustration. One can only wonder if the different fabrics perhaps represented different families or even congregations.



Barbara Brackman listed the following names for Chimney Sweep variations in her newsletter reminding us that one pattern can have many names:

Railroad Crossing
Paths to Peach
Four Cross
Log Cabin and Album
Puzzle
Basket Weave
Washington Pavement
Roman Cross

# TIPS & TRICKS



#### TIPS FROM QUILTERS AROUND THE WORLD

# Organizing/Storage Tips

- Save your old prescription bottles and put a small hole in the lid and put your hand quilting or applique thread inside. It keeps it clean and is easy to pick up if you drop it. Great if you work when traveling. - Gail in Arizona
- ❖ When I see a pattern that I like, I print it out along with the instructions and pattern then I place it in a clear 8x10 plastic sleeve so that it stays nice and clean. I place it in a hard bound notebook like the one kids use in school for loose leaf paper. - Corena in Missouri
- ❖ You know those little tubes that contain miniature M&Ms? they're just the size to hold bobbins... I fill about five bobbins, before I go to guild, and they're ready to use, and they don't unravel in your sewing box. - Christine in California
- ❖ I put all used/broken needles and pins in an empty Tic-Tac container... it's clear, so you can see what's in it, then, when it's filled, tape over the opening before discarding. - Christine in California
- ❖ To save computer space, storage space and also paper when downloading free patterns from the internet. I store them for a short time on my computer and then copy them onto a CD for storage. Each CD is labeled differently. For example, Applique, BOM, Mystery Quilts, Christmas quilts, etc. If there is a particular designer I like, or web site that I follow year to year, they get a CD all their own. For example, Block Central has a CD all it's own. You can store a lot of quilts on one CD.
- ❖ I save shoeboxes. As I work on different projects, I store my completed blocks in the box labeled for such. I also in my spare time cut out the snips of fabric I need for each project or each block that I plan to do next, place them in the box, then when I plan on sewing it, I just pick up the shoe box and take it to my sewing machine. Its all there and ready to go. So small its easily transported and fits right on my sewing table. - Barbara in Indiana



# Ironing/Pressing Tip

If you give the back of your block a quick shot of spray starch and press it will lie much flatter. -Sandra in New York

## Machine Piecing Tips

- If your quilt blocks always come out a smidgeon too small, and you have an incremental needle setting, set it to the right one notch. - Elaine in Nebraska
- When in need of a quilting stiletto, use a wooden skewer (used for grilling meats and veggies on grill) Works great in a pinch, holding down the corners of fabric as you sew the seams together so they don't slip." - Bambi in Ontario

# Design Tips

- Always remember that the patterns you download off the internet are for personal use only and not for commercial use. And always give the designer the credit for their work!! - Truth in Pennsylvania
- If you want an unusual heart shape or a square shape check out the local Scrapbooking shop. They have some interesting shapes that would be great templates for quilting or applique. -Ernestine in Colwell



# 727-733-8572

DUNEDIN, FLORIDA 34698

HOURS: MON - SAT 10:00 AM -5:00 PM

WED - 10:00 AM - 8:00 PM

WWW.RAINBOWSENDQUILTSHOPPE.COM WWW.RAINBOWS-END.COM



#### Authorized **BERNINA & PFAFF**

In-Store Factory Trained Technician Service and Repairs on all Makes and Models

Classes - Notions - Threads - Books Fabrics and much more

www.berninapfaff.com Tampa

Email: berninatpa@aol.com

Brandon

14976 N Florida Ave Tampa FL 33613 813-969-2458

768 W Lumsden Rd Brandon FL 33511 813-655-8909

# A&A White Sewing Machines & Fabrics, LLC

Machine Service All Makes & Models



Authorized Baby Lock Dealer

#### **SEWING, QUILTING & EMBROIDERY MACHINES**

We Sell the Best & Fix the Rest

**Tahitian Center** 2621 U.S. 19 Holiday, FL

(727) 937-6510

www.aawhitesewfabric.com E-mail: aa\_whitesewfabric@verizon.net

Embroidery, Sewing & Serger Classes
 Notions, Fabrics & Accessories

Authorized Dealer for Service on All Makes

SingerBrother In-Home Service Available New Machines

Janome

Start at \$68 8866 STATE ROAD 52 PLAZA OF THE OAKS (CORNER LITTLE RD.) HUDSON



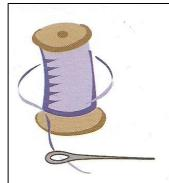


14215 7th St. Dade City, FL 33523 Mon - Sat 10-5

Fabric • Books • Patterns Notions • Classes • Gift Items

Owner: Donna Lillibridge Manager: Carol Bradshaw Website: quiltsonplumlane.com

Ph: 352-518-0003 -ax: 352-518-0022 Email: plumlanedl@cs.com



A Quilter's Dream, LLC "Where quilting is an Art"

Connie Czernach

Owner

719 W. Main Street Leesburg Fl 34748

> 352-728-1482 352-728-3035 fax

agd@embargmail.com www.aquiltersdream.biz



# Piney Patch Quiltworks, Inc.

...for Quilt Lovers who expect Quality and Value.

- Custom Quilts
  - Original Pattern Designs
    - Classes
- Fabrics & Kits
  - Quilting Supplies
    - Quilt Ladders & Racks

Linda Thompson, Owner www.pinevpatch.com

Ph: 954-531-8295 Email: linda@pineypatch.com



Pat Wilkinson pipsqeak@gte.net www.quilttilyouwilt.net 727-862-6141

> 9609 Fulton Ave Hudson, FL 34667

Tues-Fri 10am-5pm Sat 10am-3pm Tues, Thur and Fri 7pm-9pm

Custom Machine Quilting Professional Embroidery

Long Arm Quilting Service

Machine Embroidery Supplies



Fabrics Notions

Owners Coleen Poole Mary Russell Monday - Priday 10-5 Saturday 10-4


nanasquiltshop.com

Classes Kits

18851 Cortez Blvd. Brooksville, FL 34601 352-796-0011

# Tomorrow's Treasures Quilt Shop

Authorized BERNINA® Dealer Authorized HandiQuilter® Representative www.crquilts.com



ttcrs@embarqmail.com


6122 SW Hwy. 200 Ocala, FL 34476 352-690-1915



# 16Merile

### Suwannee Valley Quilt Shoppe 517 N Main Street, Trenton, FL (352) 463-3842


- Fabric & Classes
- ♦ Books & Supplies
- Machine Quilting
- ♦ Stained Glass Cross Stitch



Framing Chocolatier Jams & Relishes



Visit our Suwannee Rose Café







Store: 813-963-5200 customerservice@scrapandsew.com

> 16541 Pointe Village Drive, Suite 108 Lutz, Florida 33558



Husqvarna Viking & White Authorized Dealer

#### Becky Garland **Dody Gumtow**

Evelyn Craig/S. Manager Melody Robson/N. Manager Holly Robson

Website: www.fabric-warehouse.net E-mail: fwarehouse@tampabay.rr.com

# **Husqvarna**

3030 N. Florida Ave. 33805 Phone: (863) 680-1325 (Corner of Griffin Rd. & N. Florida Ave.) 2929 S. Florida Ave. 33803 (One Block South of Edgewood Drive) Phone: (863) 688-0606

Lakeland, Florida

Monday-Saturday 10 am - 5:30 pm

#### A-WHITE SEW & VAC

 Vacuum Cleaners Sewing Machines REPAIRS ON ALL MODELS

Paddock Park Village • 3101 S.W. 34th Ave. #703 • Ocala, FL 34474 • 352-854-0022 La Plaza Grande South • 980 Bichara Blvd. • The Villages, FL 32159 • 352-753-0219 Airport Plaza • 979 N. Suncoast Blvd. • Crystal River, FL 34429 • 352-563-5338 Sunrise Plaza • 11720 US Hwy 19 N • Port Richey, FL 34668 • 727-697-1892 ocalasewing .com



# Country Quilts & Bears

1983 Drew Street Clearwater, FL 33765 (727) 461-4171





Ocala, FL 34474 E-mail: peggy@heirloomsoftomorrow.com

Website: www.heirloomsoftomorrow.com

# Patchwork Pig



"We have everything a quilter needs except more time!"

#### Marion H. Pugh

fabric • patterns notions • classes

863-682-4774 863-680-9943 Fax patchworkpig@verizon.net patchworkpigoflakeland.com

228 E. Pine St. Lakeland, FL 33801